

November 30, 2023

# Daily Currency & Commodities Outlook

Daily Recommendations						
Commodity/Index	Expiry	Action	Entry	Target	Stop Loss	Time Frame
Crude Oil	December	Buy	6380-6400	6550	6320	Intraday
GBPINR	December	Buy	105.70-105.72	106.05	105.50	Intraday

### **Research Analysts**

# **Daily Snapshot**



### **News and Developments**

- Spot gold steadied near its 7-month high amidst weakness in the US treasury yields. The 10 year US treasury yields dipped below the 4.30 mark and the US 2 year treasury yields hit the lowest level in last four month amid increasing bets that the Federal reserve will cut the rates in first half of 2024.
- The dollar edged higher on Wednesday after the US GDP growth numbers revised higher for the last quarter. Last quarter preliminary GDP numbers improved to 5.2% against previous reading of 4.9%
- Fed comments were mixed for the dollar as Richmond Fed President Barkin said the Fed should keep the option to hike interest rates on the table in case inflation proves stubborn. Conversely, Cleveland Fed President Mester signaled to hold interest rates steady at the December FOMC meeting.
- Crude oil futures pared its earlier gains and settled just above the \$77 mark after the EIA data showed buildup in crude oil stocks. Crude oil inventories rose by 1.6M barrels last week and the gasoline stocks also increased by 1.76M barrels. Earlier prices rallied on anticipation that Saudi Arabia will push the OPEC+ members to extend the production cut to stabilize the markets. Further, prospects of easing monetary policy also strengthened its bullish bets
- Copper futures eased yesterday amid firm dollar and persistent worries about the weaker economic activities in China. Further, end of strike at the Las Bambas copper mine in Peru, after workers at the mine agreed to end the strike and return to work on Thursday, has weighed on the metal prices to trim all its earlier gains.
- NYMEX Natural gas futures steadied near its three-month lows amid forecast of mild weather across the US, which might lower heating demand over the next week. Higher production numbers and ample amount gas storage has checked its upside.

Price Performance					
Commodity	LTP (₹)	Change	LTP (\$)	Change	
Gold	62808	0.14%	2044.24	0.16%	
Silver	77274	0.36%	25.02	-0.02%	
Copper	719.7	-0.33%	8415.50	-0.68%	
Aluminium	202.5	-0.47%	2214.00	-0.14%	
Zinc	224.7	-1.12%	2501.00	-1.44%	
Lead	186.1	-0.43%	2147.00	-0.37%	
WTI Crude Oil	6488	1.17%	77.86	1.90%	
US Nat Gas	236.3	-2.76%	2.80	3.62%	

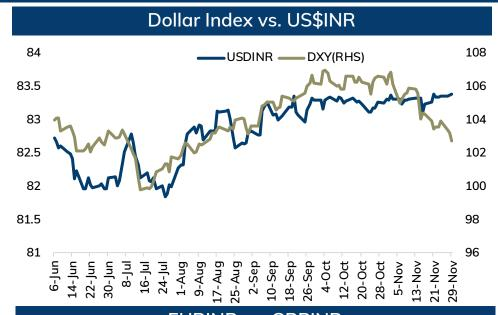
		Officsu	c curren	CICS		
Futures	Close	% Change	Open Interest	Change in OI	Volume	Change in Vol
USDINR (27th Dec)	83.37	-0.03%	4526289	2152847	1425192	-950758
EURINR (27th Dec)	91.54	0.25%	230225	201086	206195	76257
GBPINR (27th Dec)	105.69	0.37%	253757	205949	249639	122704

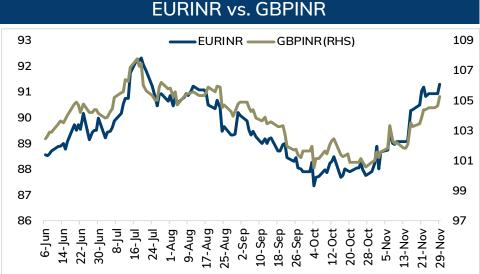
Domestic Currencies

Daily Strategy Follow-up						
Commodity/Index	Expiry	Action	Entry	Target	Stoploss	Comment
Copper	December	Buy	720.5-721	728	716	Exit in Loss
USDINR	December	Sell	83.38-83.40	83.22	83.50	Exit in Profit

## **Currency Outlook**







### Rupee Outlook

- Rupee appreciated marginally yesterday amid soft dollar, rise in risk appetite in the domestic markets and FII inflows. Meanwhile, sharp gains was limited on month end dollar demand from importers. Additionally, investors remained cautious ahead of GDP data from US to get clues on interest rate outlook
- Rupee is likely to appreciate today amid expectation of further correction in dollar and US treasury yields ahead of crucial inflation report. US Core-PCE price index is forecasted to show that price pressure is ebbing, which would cement expectation of rate cut next year. US rates futures markets are now pricing in more than 100 bps of rate cuts next year starting in May. Meanwhile, investors will remain cautious ahead of OPEC+ meeting where production cuts are expected. USDINR may slip to 83.30 level as long as its stays below 83.45 levels

#### **Euro and Pound Outlook**

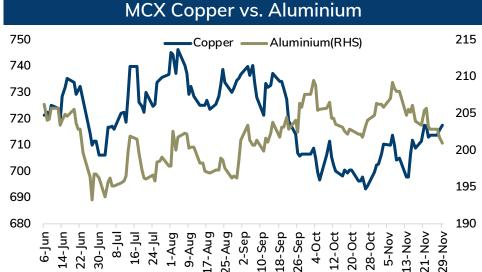
- Euro slipped by 0.21% yesterday amid recovery in dollar and as inflation data from Germany and Spain showed price growth slowed sharply in November. For today, EURUSD is likely to hold the support near 1.0930 levels and rise back towards 1.1020 levels amid weakness in dollar and hawkish comments from ECB officials. Meanwhile, investors will remain vigilant ahead of inflation data from euro zone to get clues on interest rate trajectory. EURINR may rally towards 91.80 as long as it trades above 91.40 levels
- Pound is likely to move north towards 1.2740 level amid weak dollar and hawkish comments from BOE policymaker. Meanwhile, sharp upside may be capped on risk aversion in the global markets. Market sentiments are hurt as Chinese manufacturing activity declined further in November, while growth in the non-manufacturing sector also deteriorated. GBPINR is likely to move higher towards 106.05 level as long a it stays above 105.50 levels

Source: Bloomberg, Reuters, ICICI Direct Research

## Metal's Outlook







#### **Bullion Outlook**

- Gold is likely to rise again towards \$2070, as long as it holds above the \$2030 mark. The expectation of softness in the US PCE price index data could raise the bets that the Federal Reserve would halt its rate hike regime and even go after the rate cuts in the first half of 2024. As per the CME Fed-Watch toll probability of rate cut in March has moved up to 48%, from previous day's reading of 34%. Further, expectation of weaker economic numbers would also support the bullions to trade higher.
- MCX gold February is expected to move higher towards 63,000, as long as it holds above 62,400. Only close below 62,400 it would correct towards 62,000.
- MCX Silver is likely to hold its gains above 76500 and rise towards 78,200. Only close below 76500 it would correct towards 75,800
  mark.

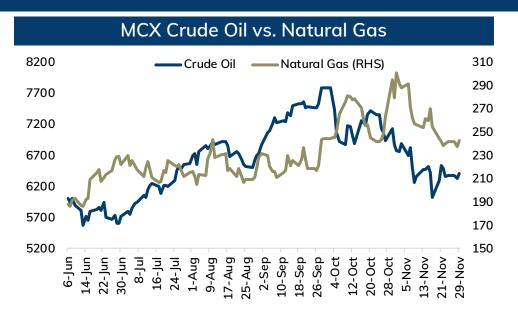
#### **Base Metal Outlook**

- Copper prices are expected to weaken further amid weakness in the manufacturing activity in the top metal consumer China. Contraction in the manufacturing activity in China would again raise the demand concerns and weigh on the metals. The Chinese manufacturing PMI remained below the 50 mark for the second month in a row Meanwhile, sharp downside in the metals could be limited amid prospects of fresh round of stimulus from China.
  - MCX Copper December is likely to face the hurdle near 724 and move south towards 715.
- MCX Aluminium December is expected to weaken towards 201, as long as it trades below 204.

Source: Bloomberg, Reuters, ICICI Direct Research

## **Energy Outlook**





Daily Commodity Pivot Levels					
Commodity	S2	S1	Pivot	R1	R2
Gold	62364	62586	62760	62982	63156
Silver	76384	76829	77277	77722	78170
Copper	715.4	717.5	720.7	722.8	726.0
Aluminium	201.9	202.2	202.7	203.0	203.6
Zinc	222.3	223.5	225.5	226.7	228.6
Lead	185.0	185.5	186.2	186.7	187.4
Crude Oil	6257	6372	6439	6554	6621
Nat Gas	226	231	236	241	246

### Energy Outlook

- NYMEX Crude oil prices are expected to find support near \$76 and move higher towards the \$78.80 amid growing speculation of additional output cuts from OPEC. Saudi Arabia has been urging other members to reduce production quotas to stabilize markets. Further, increasing prospects of easing monetary policy from the Federal Reserve would also support the oil prices to trade higher. Meanwhile, key focus will remain on the outcome of today's OPEC+ decision on the production quota.
- MCX Crude oil is likely to find support near 6330 and move towards 6550. Only a move above 6550 would open the doors towards 6650.
- MCX Natural gas December futures is expected to face the hurdle near 242 and move lower towards 230 amid mild weather forecast and higher buildup in inventory levels.

Daily Currency Pi	vot Levels
-------------------	------------

Futures	S2	S1	Pivot	R1	R2
US\$INR (Dec)	83.29	83.33	83.35	83.40	83.42
US\$INR (Jan)	83.37	83.40	83.43	83.46	83.48
EURINR (Dec)	91.33	91.44	91.61	91.71	91.89
EURINR (Jan)	90.61	91.17	91.55	92.11	92.49
GBPINR (Dec)	105.39	105.54	105.76	105.91	106.14
GBPINR (Jan)	105.20	105.48	105.77	106.05	106.34
JPYINR (Dec)	56.51	56.62	56.80	56.91	57.09
JPYINR (Jan)	56.87	56.98	57.15	57.26	57.44

# **Key Parameters**



Major Currency Pairs				
Currencies	Close	Pvs. Close	% Change	
DXY	102.77	102.75	0.02%	
US\$INR	83.33	83.34	-0.02%	
EURUSD	1.0969	1.0993	-0.22%	
EURINR	91.45	91.28	0.18%	
GBPUSD	1.2695	1.2694	0.01%	
GBPINR	105.66	105.25	0.40%	

10 year government - Global Bonds Yields				
Country	Close	Pvs. Close	Change	
India	7.251	7.277	-0.026	
US	4.255	4.321	-0.0655	
Germany	2.432	2.497	-0.065	
UK	4.096	4.174	-0.078	
Japan	0.672	0.758	-0.086	

	US Crude Stocks Ch	ange (Barre	s)
Release Date	Time (IST)	Actual	Forecast
11/29/2023	8:00 PM	1.6M	-0.1M
11/22/2023	8:00 PM	8.7M	0.9M
11/15/2023	8:00 PM	3.6M	2.5M
11/1/2023	8:00 PM	0.8M	1.5M
10/25/2023	8:00 PM	1.4M	-0.5M
10/18/2023	8:00 PM	-4.5M	-0.5M
10/12/2023	8:00 PM	10.2M	-0.4M

l	LME Warehouse Stocks (Tonnes)				
Commodity	Current Stock	Change in Stock	% Change		
Copper	174950	-1450	-0.82%		
Aluminium	464375	-3500	-0.75%		
Zinc	226800	17025	8.12%		
Lead	144450	5975	4.31%		
Nickel	45468	594	1.32%		

## **Economic Calendar**



D . 0 T' (ICT)	6 1	D	A		ъ :	
Date & Time (IST)	Country	Data & Events	Actual	Expected	Previous	Impact
Monday, November 27, 2023						
8:30 PM	US	New Home Sales	679K	724K	759K	Medium
Tuesday, November 28, 2023						
12:30 PM	Europe	German GfK Consumer Climate	-27.8	-28.2	-28.1	Medium
7:30 PM	US	S&P/CS Composite-20 HPI y/y	3.90%	4.20%	2.20%	Medium
8:30 PM	US	CB Consumer Confidence	102	101	102.6	High
8:30 PM	US	Richmond Manufacturing Index	-5	1	3	Medium
Wednesday, November 29, 2023						
7:00 PM	US	Prelim GDP q/q	5.20%	5.0%	4.90%	High
8:35 PM	UK	BOE Gov Bailey Speaks	-	-	-	High
9:00 PM	US	Crude Oil Inventories	1.6M	-0.1M	8.7M	Medium
Thursday, November 30, 2023						
7:00 AM	China	Manufacturing PMI	49.4	49.6	49.5	High
7:00 AM	China	Non-Manufacturing PMI	50.2	51.1	50.6	High
3:30 PM	Europe	CPI Flash Estimate y/y	-	2.70%	2.90%	High
5:30 PM	India	GDP YoY	-	6.90%	7.80%	High
All Day	All	OPEC-JMMC Meetings	-	-	-	High
7:00 PM	US	Core PCE Price Index m/m	-	0.20%	0.30%	High
7:00 PM	US	Unemployment Claims	-	219K	209K	High
8:30 PM	US	Pending Home Sales m/m	-	-0.90%	1.10%	Medium
Friday, December 01, 2023						
7:15 AM	China	Caixin Manufacturing PMI	-	49.3	49.5	High
8:30 PM	US	ISM Manufacturing PMI	-	47.7	46.7	High
9:30 PM	US	Fed Chair Powell Speaks	-	-	-	High





Pankaj Pandey Head – Research pankaj.pandey@icicisecurities.com

**ICICI Direct Research Desk,** 

**ICICI Securities Limited,** 

Third Floor, Brillanto House,

Road No 13, MIDC,

Andheri (East)

Mumbai – 400 093

research@icicidirect.com

### Disclaimer



I/We, , Raj Deepak Singh BE, MBA (Finance), Saif Mukadam BSc, MMS (Finance), Anup Sahu BSc, MBA (Finance) Research Analysts, authors and the names subscribed to this report, hereby certify that all of the views expressed in this research report accurately reflect our views about the subject issuer(s) or securifies. We also certify that no part of our compensation was, is, or will be directly or indirectly related to the specific recommendation(s) or view(s) in this report. It is also confirmed that above mentioned Analysts of this report have not received any compensation from the companies mentioned in the report.

Terms & conditions and other disclosures:

ICICI Securities Limited (ICICI Securities) is a full-service, integrated investment banking and is, inter alia, engaged in the business of stock brokering and distribution of financial products.

ICICI Securities is Sebi registered stock broker, merchant banker, investment adviser, portfolio manager and Research Analyst. ICICI Securities is registered with Insurance Regulatory Development Authority of India Limited (IRDAI) as a composite corporate agent and with PFRDA as a Point of Presence. ICICI Securities Limited Research Analyst SEBI Registration Number – INH000000990. ICICI Securities Limited SEBI Registration is INZ000183631 for stock broker. Registered Office Address: ICICI Venture House, Appasaheb Marathe Marg, Prabhadevi, Mumbai - 400 025. CIN: L67120MH1995PLC086241, Tel: (91 22) 6807 7100. ICICI Securities is a subsidiary of ICICI Bank which is India's largest private sector bank and has its various subsidiaries engaged in businesses of housing finance, asset management, life insurance, general insurance, venture capital fund management, etc. ("associates"), the details in respect of which are available on www.icicibank.com.

#### Investments in securities market are subject to market risks. Read all the related documents carefully before investing.

Registration granted by Sebi and certification from NISM in no way guarantee performance of the intermediary or provide any assurance of returns to investors. None of the research recommendations promise or guarantee any assured, minimum or risk-free return to the investors.

Name of the Compliance officer (Research Analyst): Mr. Atul Agrawal Contact number: 022-40701000 E-mail Address: complianceofficer@icicisecurities.com

For any queries or grievances: Mr. Prabodh Avadhoot Email address: headservicequality@icicidirect.com Contact Number: 18601231122

ICICI Securities is one of the leading merchant bankers/ underwriters of securities and participate in virtually all securities trading markets in India. We and our associates might have investment banking and other business relationship with a significant percentage of companies covered by our Investment Research Department. ICICI Securities and its analysts, persons reporting to analysts and their relatives are generally prohibited from maintaining a financial interest in the securities or derivatives of any companies that the analysts cover.

Recommendation in reports based on technical and derivative analysis centre on studying charts of a stock's price movement, outstanding positions, trading volume etc as opposed to focusing on a company's fundamentals and, as such, may not match with the recommendation in fundamental reports. Investors may visit icicidirect.com to view the Fundamental and Technical Research Reports.

Our proprietary trading and investment businesses may make investment decisions that are inconsistent with the recommendations expressed herein.

The information and opinions in this report have been prepared by ICICI Securities and are subject to change without any notice. The report and information contained herein is strictly confidential and meant solely for the selected recipient and may not be altered in any way, transmitted to, copied or distributed, in part or in whole, to any other person or to the media or reproduced in any form, without prior written consent of ICICI Securities. While we would endeavour to update the information herein on a reasonable basis, ICICI Securities is under no obligation to update or keep the information current. Also, there may be regulatory, compliance or other reasons that may prevent ICICI Securities indicate that rating on a particular security has been suspended temporarily and such suspension is in compliance with applicable regulations and/or ICICI Securities policies, in circumstances where ICICI Securities might be acting in an advisory capacity to this company, or in certain other circumstances.

This report is based on information obtained from public sources and sources believed to be reliable, but no independent verification has been made nor is its accuracy or completeness guaranteed. This report and information herein is solely for informational purpose and shall not be used or considered as an offer document or solicitation of offer to buy or sell or subscribe for securities or other financial instruments. Though disseminated to all the customers simultaneously, not all customers may receive this report at the same time. ICICI Securities or other financial instruments. Though disseminated to all the customers may receive this report at the same time. ICICI Securities or a representation that any investment or strategy is suitable or appropriate to your specific circumstances. The securities discussed and this report constitutes investment, legal, accounting and tax advice or a representation that any investment or strategy is suitable or appropriate to your specific circumstances. The securities discussed and sets of successful successful and investment decisions, based on their own investment objectives, financial positions and needs of specific recipient. This may not be taken in substitution for the exercise of independent judgment by any recipient. The recipient should independently evaluate the investment risks. The value and return on investment may vary because of changes in interest rates, foreign exchange rates or any other reason. ICICI Securities accepts no liabilities whatsoever for any loss or damage of any kind arising out of the use of this report. Past performance is not necessarily a guide to future performance. Investors are advised to see Risk Disclosure Document to understand the risks associated before investing in the securities markets. Actual results may differ materially from those set forth in projections. Forward-looking statements are not predictions and may be subject to change without notice.

ICICI Securities or its associates might have managed or co-managed public offering of securities for the subject company or might have been mandated by the subject company for any other assignment in the past twelve months.

ICICI Securities or its associates might have received any compensation from the companies mentioned in the report during the period preceding twelve months from the date of this report for services in respect of managing or co-managing public offerings, corporate finance, investment banking or merchant banking, brokerage services or other advisory service in a merger or specific transaction.

ICICI Securities or its associates might have received any compensation for products or services other than investment banking or merchant banking or brokerage services from the companies mentioned in the report in the past twelve months.

ICICI Securities encourages independence in research report preparation and strives to minimize conflict in preparation of research report. ICICI Securities or its associates or its analysts did not receive any compensation or other benefits from the companies mentioned in the report or third party in connection with preparation of the research report. Accordingly, neither ICICI Securities nor Research Analysts and their relatives have any material conflict of interest at the time of publication of this report.

Compensation of our Research Analysts is not based on any specific merchant banking, investment banking or brokerage service transactions.

ICICI Securities or its subsidiaries collectively or Research Analysts or their relatives do not own 1% or more of the equity securities of the Company mentioned in the report as of the last day of the month preceding the publication of the research report.

### Disclaimer



Since associates of ICICI Securities and ICICI Securities as an entity are engaged in various financial service businesses, they might have financial interests or actual/ beneficial ownership of one percent or more or other material conflict of interest in various companies including the subject company/companies mentioned in this report.

ICICI Securities may have issued other reports that are inconsistent with and reach different conclusion from the information presented in this report.

Neither the Research Analysts nor ICICI Securities have been engaged in market making activity for the companies mentioned in the report.

We submit that no material disciplinary action has been taken on ICICI Securities by any Regulatory Authority impacting Equity Research Analysis activities.

This report is not directed or intended for distribution to, or use by, any person or entity who is a citizen or resident of or located in any locality, state, country or other jurisdiction, where such distribution, publication, availability or use would be contrary to law, regulation or which would subject ICICI Securities and affiliates to any registration or licensing requirement within such jurisdiction. The securities described herein may or may not be eligible for sale in all jurisdictions or to certain category of investors. Persons in whose possession this document may come are required to inform themselves of and to observe such restriction.